# **SPECIFICATIONS**

The guides, measurements and dimensions detailed below are designed to assist you with planning your outdoor kitchen. Please note: because of continuing product innovation, specifications are subject to change without notice.

**Important:** Please reference the Care & Use / Installation Manual for details on gas plumbing requirements, electrical specifications and the proper installation of your Lynx outdoor kitchen equipment. This manual can be be downloaded from the Lynx website at www.lynxgrills.com

### PROFESSIONAL GRILLS

Model	Α	В	С	D	E	F	G	Н
L27	_	26	22	-	_	_	_	107/8
L30	_	29	241/2	-	_	-	_	107/8
L36	-	35	22	-	-	-	-	10 1/8
L42	-	41	241/2	-	-	-	-	107/8
L54	-	53	241/2	-	-	-	-	107/8

### **COMPLEMENTARY PRODUCTS**

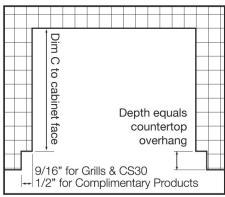
Model	Α	В	С	D	E	F	G	Н		
ACCESS DOORS										
LDR21-1	_	_	_	191/4	_	_	_	_		
LDR27-1	-	-	-	251/4	-	-	-	-		
LDR30-1	-	-	-	281/4	-	-	_	-		
LDR36-2	-	-	-	341/4	-	-	-	-		
LDR42-1	-		-	401/4	-	-	-	-		
SIDE BURNERS										
LSB1	121/8	-	241/2	-	-	-	-	105/8		
LSB2	121/8	-	241/2	_	-	-	_	105/8		
LSB2PC	241/4	_	241/2	_	-	_	_	105/8		
LPSGE	121/8	-	241/2	-	-	-	-	105/8		
LPB	19	-	22	-	-	-	-	105/8		
UTILITY DRAWE	UTILITY DRAWERS									
LUDE	_	-	24	-	121/8	191/4	-	_		
LUDXL	-	-	241/4	-	171/4	189/16	-	-		
WARMING DRA	WERS									
L30WD	_	_	201/2	_	_	_	281/2	10		
L42CC	-	-	241/2	-	-	-	401/4	193/8		
COCKTAIL PRO										
CS30	-	_	223/4	_	_	_	-	105/8		

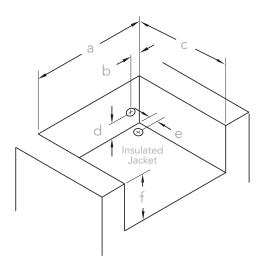
## WITH INSULATED JACKET INSTALLED

Model	Α	В	С	D	E	F
LIJ27	33	5	24	41/2	3	11 5/8
LIJ30	36	5	261/2	41/2	3	11 5/8
LIJ36	42	5	24	41/2	3	11 5/8
LIJ42	48	5	261/2	41/2	3	11 5/8
LIJ54	60	5	261/2	41/2	3	11 5/8

# Countertop Notch Detail

Only required if island countertop overhangs the face of the island





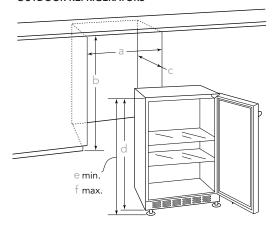
The best outdoor kitchen products come from: Lynx Professional Grills, 6023 East Bandini Blvd. Commerce, CA 90040

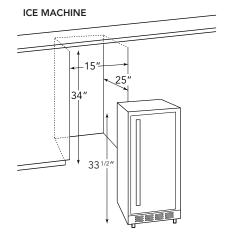
For more information please call, 1-888-879-2322 or visit www.lynxgrills.com

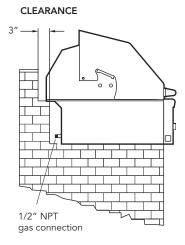


# **SPECIFICATIONS**

#### **OUTDOOR REFRIGERATORS**



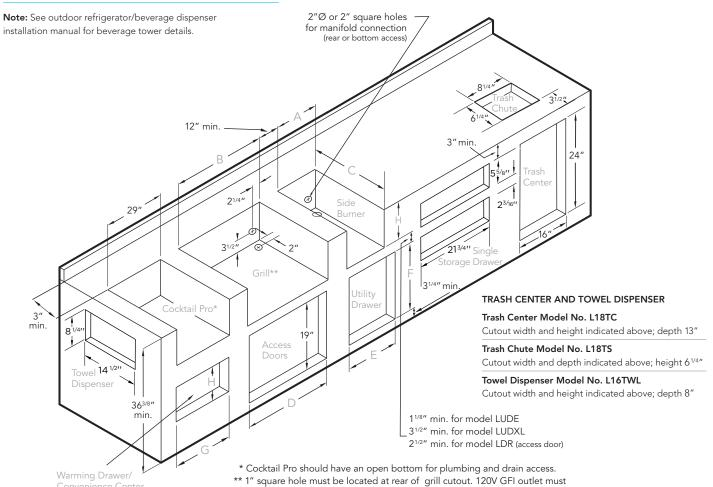




### **OUTDOOR REFRIGERATORS**

Convenience Center

Model	Α	В	С	D	Е	F
L24REF	233/4	331/2	25	32	321/2	331/8
L24CF	241/4	341/2	261/2	333/4	337/8	343/8



be located within 6' of the 1" hole.

