

2224DWR • 24" Solid Refrigerator Drawers • 2000 Series

FEATURES & BENEFITS

		 Volume of 4.9 cu ft holds up to 90 bottles (12 oz) or 142 cans (12 oz) Digital Touch Pad Control is conveniently located on upper face of unit Temperature range: 34°F - 45°F Single zone convection cooling system rapidly and efficiently takes items to the set temperature
	INTERIOR/EXTERIOR	 Black interior is illuminated with LED lighting Equipped with 2 full-extension robust stainless drawers 7/s" diameter stainless steel handles (not included on integrated models) The lower drawer is large enough to fit 2 one-gallon containers with additional space for more storage
	INTEGRATION	 Integrated model requires 3/4" custom panel of your choice, or can accept U-Line Euro Style Handleless Stainless Panel Accessory (must be ordered separately) Fixed grille can accept a custom integrated toe-kick Four independently adjustable leveling legs provide a precise
STAINLESS INTEGRATED INTEGRATED SOLID SOLID SOLID (STAINLESS HANDLELESS PANEL)*	INI	undercounter fit

MODEL DETAILS

Model	Voltage/Hz	Door Swing	Finish	Shipping Weight
U-2224DWRS-00A	115 / 60	Drawers	Stainless Solid	166 lbs
U-2224DWRINT-00A	115 / 60	Drawers	Integrated Solid	158 lbs

ACCESSORIES

Model	Description	Finish	Shipping Weight
U-DWRESP60S*	Euro Style Handleless Panel, 24" Solid Drawers (2 panels)	Stainless	14 lb
80-54363-00	Slide And Divide 24" Bin Organizer	N/A	3 lb

 $\ast \mbox{Installs}$ on integrated models.



2224DWR

1.2



2000 Series • 24" Solid Refrigerator Drawers • 2224DWR

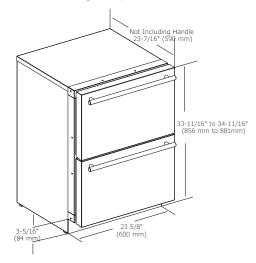
SPECIFICATIONS

Amps: Running

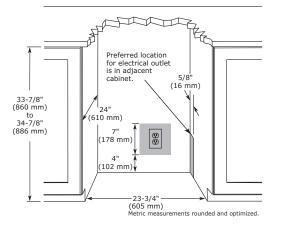
Model

DIMENSIONS

Dimensions shown apply to all finishes, including Integrated (INT) models with 34'' integrated panel/frame installed.



CABINET CUT-OUT




Capacity: Bottle (12 oz) 90 Capacity: Can (12 oz) 142 Capacity: Volume (cu ft) 4.9 Control Type Digital Touch Pad Dimensions: Product Depth 23 7/16" / 590 mm 33 ¹¹/₁₆" / 856 mm Dimensions: Product Height Dimensions: Product Width 23 5⁄8" / 600 mm Energy Consumption: Avg. Per Year 300 kWh ENERGY STAR No Panel Height 14 ¹⁵/₁₆" / 379 mm Panel Thickness ³/₄" / 20 mm Solid Panel Panel Type Panel Width 23 ½" / 595 mm Product Weight: Max 156 lbs Refrigerant Type R600a Sabbath (Star K Certified) Yes 34°F - 45°F Temperature Range

INSTALLATION NOTES

No additional clearance around sides, top or rear of unit is needed for ventilation.

Do not obstruct front grille air flow.



ELECTRICAL REQUIREMENTS

This unit requires a grounded, polarized 115 VAC, 60 Hz, 15 A power supply (normal household current).



Please visit u-line.com to view this model's User Guide & Service Manual. All Specifications are subject to change without notice.